

Table of Contents

A01 - Table of Contents

A02 - Visual Plans - Exterior NE & SW

A03 - Visual Plans - Interior North & South

A04 - Visual Plans - Interior From East

A05 - Visual Plans - Interior From West

A06 - Elevations - Exterior North

A07 - Elevations - Exterior East

A08 - Elevations - Exterior South

A09 - Elevations - Exterior West

A10 - Elevations - Interior N View: Near

A11 - Elevations - Interior N View: Far

A12 - Elevations - Interior East View

A13 - Elevations - Interior East View - Hidden

A14 - Elevations - Interior S View: Near

A15 - Elevations - Interior S View: Far

A16 - Elevations - Interior West View

A17 - Elevations - Interior West View - Hidden

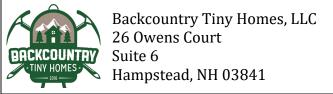
A18 - Lighting - Lower

A19 - Lighting - Upper


A20 - Roof

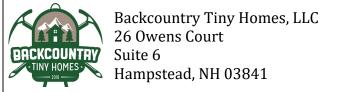
A21:A35 - Visual A: Visual O



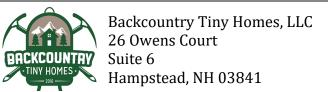


Visual Plans - Exterior North-East & South-West





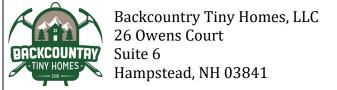




Visual Plans - Interior from East


Model Type: Bivouac

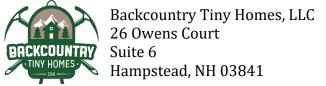




Visual Plans - Interior from West

Model Type: Bivouac





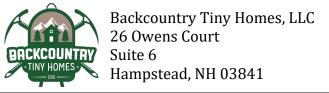
Elevations - Exterior North

Model Type: Bivouac

Designer Name: BTH Client Name(s): N/A Project Number: N/A Draft: Base Visual Plans

Date: 2025





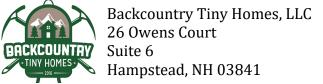
Elevations - Exterior East

Model Type: Bivouac

Designer Name: BTH Client Name(s): N/A Project Number: N/A Draft: Base Visual Plans Date: 2025

07

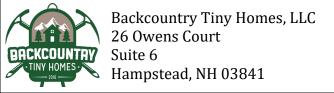




Elevations - Exterior South

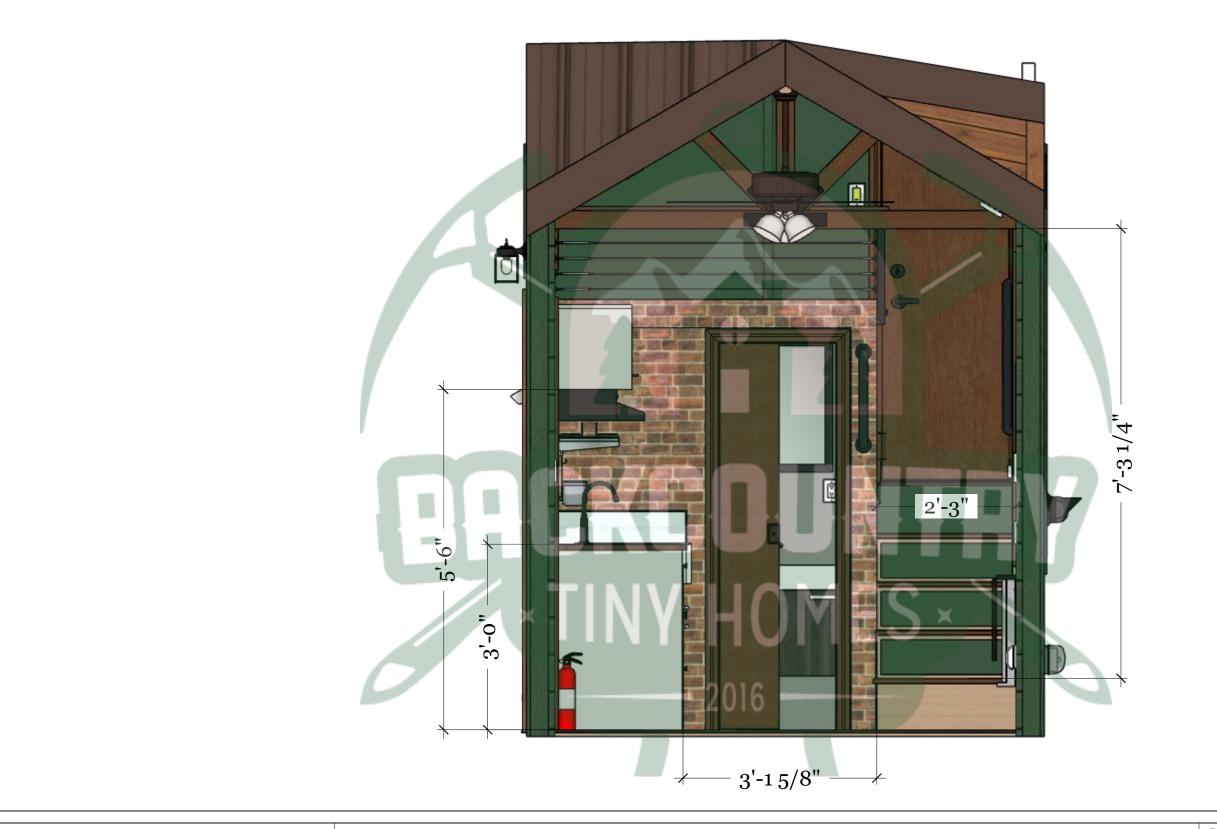
Model Type: Bivouac

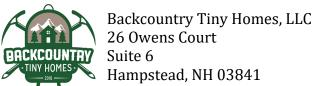




Elevations - Exterior West

Model Type: Bivouac





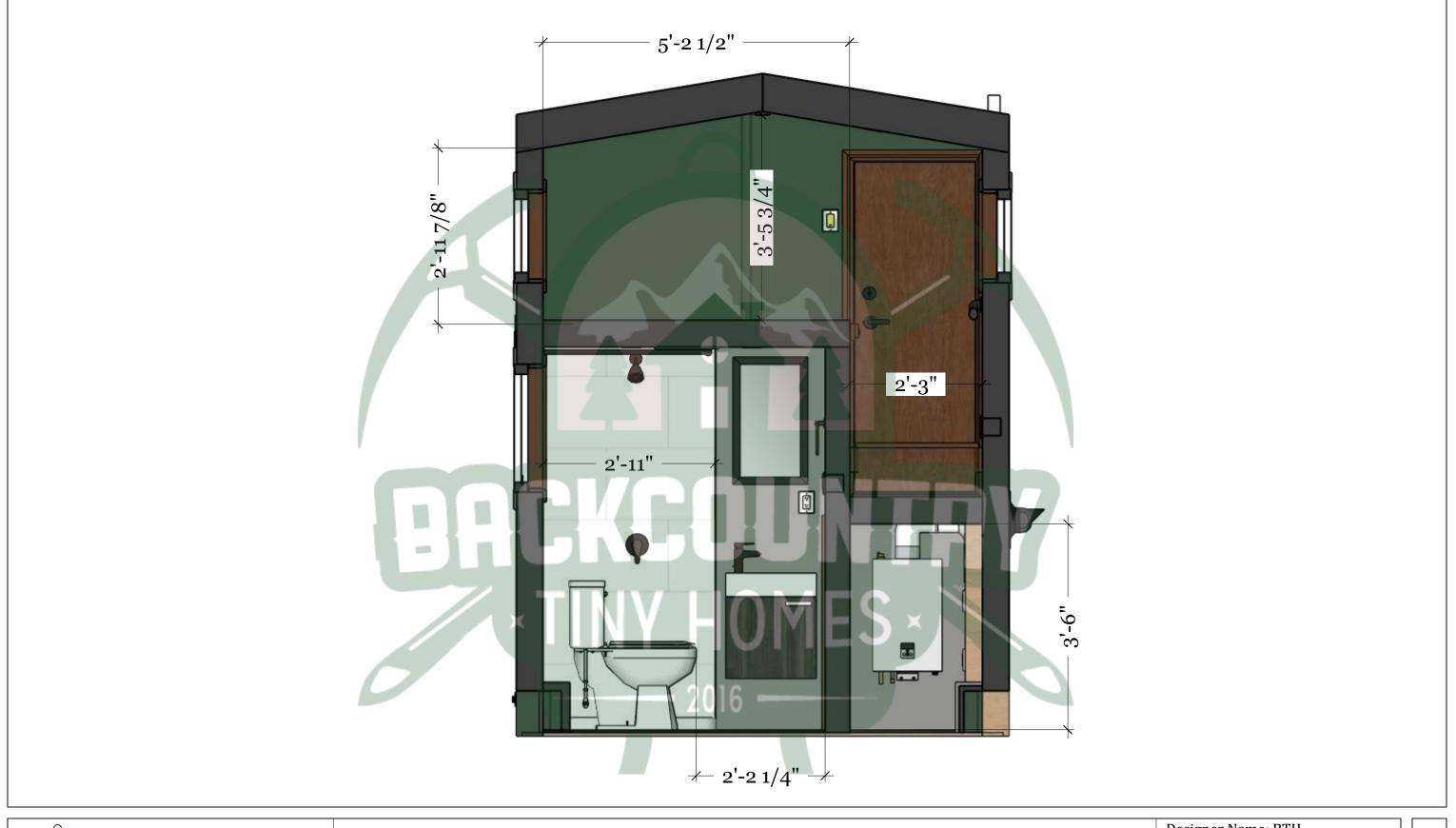
Elevations - Interior North View: Near

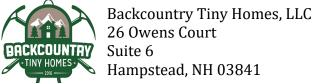
Model Type: Bivouac

Designer Name: BTH
Client Name(s): N/A
Project Number: N/A
Draft: Base Visual Plans

Date: 2025







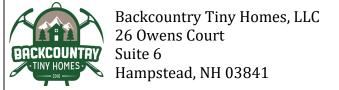
Elevations - Interior North View: Far

Model Type: Bivouac

Designer Name: BTH Client Name(s): N/A Project Number: N/A Draft: Base Visual Plans

Date: 2025





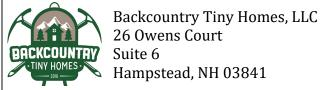
Elevations - Interior East View

Model Type: Bivouac

Designer Name: BTH Client Name(s): N/A Project Number: N/A Draft: Base Visual Plans Date: 2025

12





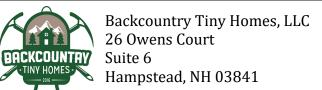
Elevations - Interior East View - Hidden

Model Type: Bivouac

Designer Name: BTH Client Name(s): N/A Project Number: N/A Draft: Base Visual Plans Date: 2025

13





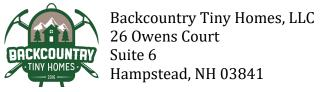
Elevations - Interior South View: Near

Model Type: Bivouac

Designer Name: BTH Client Name(s): N/A Project Number: N/A Draft: Base Visual Plans

Date: 2025





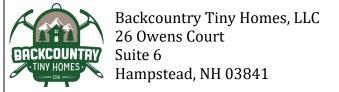
Elevations - Interior South View: Far

Model Type: Bivouac

Designer Name: BTH Client Name(s): N/A Project Number: N/A Draft: Base Visual Plans Date: 2025

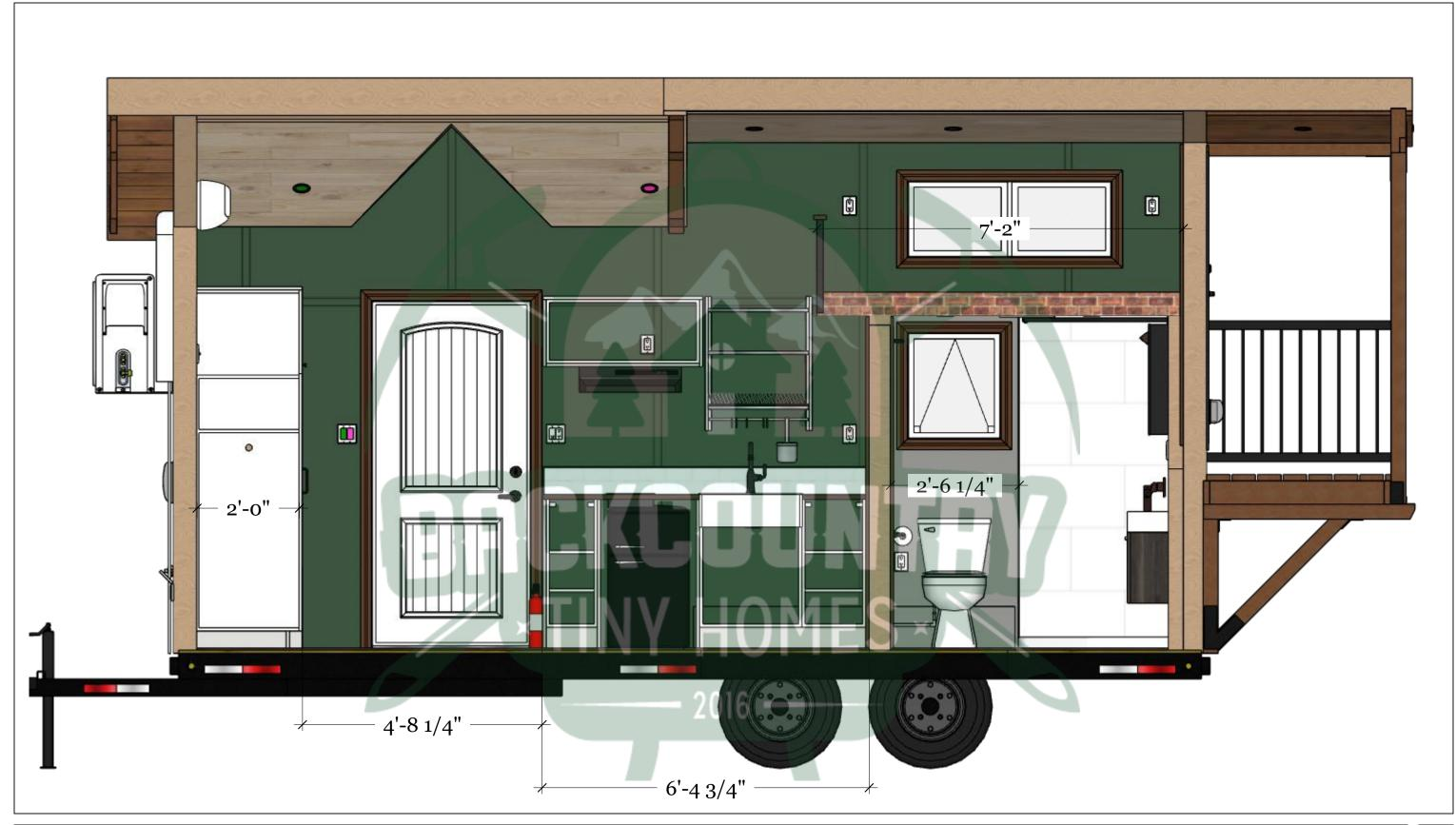
15

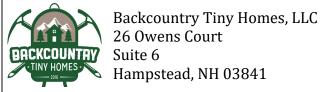




Elevations - Interior West View

Model Type: Bivouac






Elevations - Interior West View - Hidden

Model Type: Bivouac

Designer Name: BTH Client Name(s): N/A Project Number: N/A Draft: Base Visual Plans Date: 2025

17

` '



Color of light corresponds with switch colors in model


Backcountry Tiny Homes, LLC 26 Owens Court Suite 6 Hampstead, NH 03841

Lighting - Lower

Model Type: Bivouac

Designer Name: BTH Client Name(s): N/A Project Number: N/A Draft: Base Visual Plans Date: 2025

18



	Backcountry Tiny Homes, LLC 26 Owens Court
BACKCOUNTRY	Suite 6
TINY HOMES	Hampstead, NH 03841

Lighting - Upper

Model Type: Bivouac





Roof

Model Type: Bivouac

Designer Name: BTH
Client Name(s): N/A
Project Number: N/A
Draft: Base Visual Plans

Date: 2025





Visual A

Model Type: Bivouac





Visual B

Model Type: Bivouac





Visual C

Model Type: Bivouac





Visual D

Model Type: Bivouac





Visual E

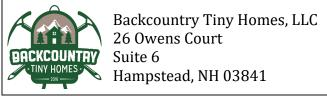
Model Type: Bivouac

Designer Name: BTH
Client Name(s): N/A
Project Number: N/A
Draft: Base Visual Plans
Date: 2025

25

A





Visual F

Model Type: Bivouac

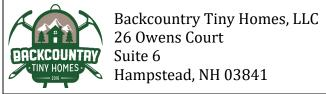




Visual G


Model Type: Bivouac





Visual H

Model Type: Bivouac





Visual I

Model Type: Bivouac

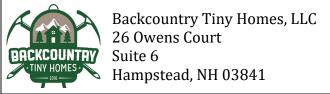




Visual J

Model Type: Bivouac

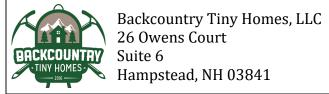




Visual K

Model Type: Bivouac





Visual L

Model Type: Bivouac





Visual M

Model Type: Bivouac

Designer Name: BTH Client Name(s): N/A Project Number: N/A Draft: Base Visual Plans Date: 2025

A





Visual N

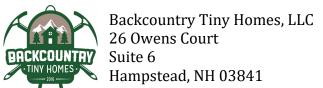
Model Type: Bivouac

Designer Name: BTH Client Name(s): N/A Project Number: N/A Draft: Base Visual Plans

Date: 2025

34





Visual O

Model Type: Bivouac



Specification Sheet

Exhibit A

Project Number: Bivouac Model

Client Name(s): N/A

Designer Name: BTH

Date: 2025

Information you will find here:

Topics

Home Snapshot Utilities & Safety Paint & Stain Key

Interior Finishing

Exterior Finishing

Bathroom

Kitchen

Main Area

Loft

Lighting

Outlets

Switches

HVAC Exterior

Windows

windows

Doors

CKCOUNTRY *TINY HOMES *

2016 -

Home Snapshot

Trailer and Structure Dimensions as well as Technical Specifications

⊙ Item	⊙ Description
First Floor SQFT	144sq. ft.
Total SQFT	223sq. ft. (Includes lofts, decks, etc. where applicable)
Total Home LxWxH	28' x 8'-6" x 13'-6" (includes appliances, railings, and trailer tongue)
Trailer LxW	20'-0" x 8'-2"
GAWR & Axles	Dual 7K axles; 14K GAWR
Trailer Type & Hitch	Bumperpull Trailer w/ Recessed Subfloor - Black
Trailer Connections	Custom D-rings welded to trailer around perimeter (earth anchors not included)
Trailer Connections	(4) corner jacks
Trailer Insulation	R-35 Rigid foam or closed-cell spray foam
Wall Insulation	R-15 Mineral wool insulation
Interior Insulation	Frost wall insulated with R-15 mineral wool
Roof Insulation	Closed cell spray foam insulation, R-38
Trailer Framing	16" O.C. metal trailer tubing with steel flashing pan
Wall Framing	24" O.C. wood advanced framing
Roof Framing	16" O.C. 2x6 wood framing

Utilities & Safety

Utility Details and well as Fire, Health, and Life Safety Specifications

⊙ Item	○ Description	Location	TT Additional Notes
Electrical Connection	RV 50amp/220V twist & lock electrical plug	North Wall	
Water Connection	RV city water inlet	East Wall	
Water Heater	Rinnai 5.3 GPM 140,000 BTU 120 Volt Liquid Propane Tankless Water Heater	Laundry nook (South wall)	RE140iP
Sewer Connection	(1) RV 3" waste gate valve	Along West edge of trailer	
Gas Alarm	Gas & Carbon Monoxide Detector		
Smoke Alarm	Smoke Detector, Hardwired	Loft & Kitchen/ Living	(2) total
Fire Extinguisher	Home (1-A:10-B:C) Class ABC 3.9 (lb.) Fire Extinguisher	By front door	
Travel	Tie downs/d-rings for large appliances		
Fire Ladder	Kidde Fire Escape 2-Story Ladder, Escape Ladder, 13-Foot Anti-Slip Rungs, Rope Ladder (to be stored by THO)		
Hitch Lock	Universal Coupler Trailer Hitch Lock, Heavy-Duty Steel Fits 2-5/16" Couplers, Yellow		
Gas Connection	2-stage regulator propane gas connection with (2) pigtails (tanks not included) with frost protector	North Wall	



Paint & Stain Key

Paint Stain and Sealant specifications for both interior and exterior of the home

The Item Numbers below will be used through out this specification sheet.

⊙ Item		Location	Color	Tr Description	Notes
Stain #1	Stains	Exterior cedar T&G siding and decking	Canyon Brown	Olympic - Transparent Exterior Stain	
Stain #2	Stains	Interior trim, bathroom door, treads, and exposed framing.	Dark Walnut	Varathane Classic Wood Interior Stain	Stain to match flooring. Used in misc. accents.
Sealant #1	Sealants	All interior pine T&G siding	Clear	Interior water based polyurethane	satin finish
Paint #1	Paints	Exterior Lap siding	Isle of Pines SW 6460	Sherwin Williams exterior base paint	or equal
Paint #2	Paints	Primary interior wall color	Isle of Pines SW 6461	Sherwin Williams interior base paint	or equal
Paint #3	Paints	Bathroom wall color	Tin Lizzie SW 9163	Sherwin Williams interior base paint	or equal

BACKCOUNTRY * TINY HOMES * 2016

Interior Finishing

Interior siding, flooring, and trim specifications

See Paint & Stain Key for Color Numbers

⊙ Item Location		⊙ Material	Color	Notes
Natural Pine	All interior ceilings	1x8 STK Pine T&G WP4 V-Groove	Sealant #1	Natural finish
Board & Batten	Interior Walls	5/8" Plywood MDO Premium	Paint #2 & Paint #3	Paint # dependant on room
Board & Batten	Interior Walls	Siding Trim Natural Pine Batten	Paint #2 & Paint #3	Paint # dependant on room
LVP Flooring	All interior floors	Lifeproof - 22 mil x 8.7 in. W x 48 in. L Click Lock Waterproof Luxury Vinyl Plank Flooring	Lipian Hill Hickory	
Window & Door Trim	All interior windows & doors	Colonial - Natural Wood Pine Casing WM 351 11/16 in. x 2-1/2 in.	Stain #2	stain to match floor
Flooring Trim	All interior floors	Natural Wood Pine Quarter Round Moulding WM 105 3/4 in. x 3/4 in. x 96 in.	Stain #2	stain to match floor

BACKCOUNTRY * TINY HOMES * X

Exterior Finishing

Exterior siding, roofing, and trim specifications

•	Item	Location	⊙ Material Type	Color
	Roofing	Whole roof	36" Everlast Omni Panel	Brown
	Cedar Siding	Accent around door and under awnings.	1x6 STK Knotty Cedar T&G WP4 V-Notch	Stain #1: Canyon Brown
	Lap Siding	All exterior walls	3/8 x 8 x 16 LP SmartSide Cedar Mill Lap Siding Primed	Paint #1
	Cedar Trim	Front Door	5/4 x 4 Knotty Cedar Exterior Trim	Stain #1: Canyon Brown
	LP Trim	Windows, balcony door, corners, and transitions	5/4 x 4 x 16 LP Cedar Mill Trim Primed	Paint #1
Z	Metal Trim	Roof edge	Denver Gable #93 Everlast Roofing Trim	Brown
	Metal Trim	Roof edge	Gutter Apron #29 Everlast Roofing Trim	Brown
	Metal Trim	Roof transitions	Formed Valley #19 Everlast Roofing Trim	Brown



Bathroom

Bathroom Specifications

Appliances & Furnishings	○ Description	Tr Color / Finish	Tr Model #	Tr Notes
Toilet	American Standard Cadet 3 Right Height 2-piece 1.28 GPF Single Flush Round Toilet in White, Seat Included	White		
Laundry	Plumbing and electrical connections provided for future washer/dryer unit. Ventilation prep not included.			
Sink Vanity	Swiss Madison Colmer 18-in Brushed Aluminium Single Sink Floating Bathroom Vanity with Glossy White Ceramic Top		SM-BV612	Or equal
Sink Faucet	Single Hole Single-Handle Bathroom Faucet	Black or Bronze		
Shower Pan & Drain	Delta 36 in. x 36 in. Neo-Angle Corner Shower Pan Base with Corner Drain	White Pan, Black or Bronze Drain		
Shower Walls	Palisades Vinyl Tile Shower Kit	Dusty Pearl	53112	15x26
Shower Cover	Shower curtain rod - curtain not included	Black or Bronze		
Showerhead	Single-Handle Shower Faucet (Valve Included)	Black or Bronze		
Hardware	Toilet paper holder, towel ring, and 24" towel bar	Black or Bronze		
Medicine Cabinet	Glacier Bay: 15-1/4 in. W x 26 in. H Rectangular Framed Recessed or Surface-Mount Bathroom Medicine Cabinet with Mirror	Black		
Storage	IKEA Bergshult / Granhult Wall shelf, 31 1/2x11 3/4"	Walnut Effect & Black	805.341.69 and 405.432.36	Shelf cut to size



Kitchen

Kitchen Specifications

Appliances & Furnishings	○ Description	TT Color / Finish	Tr Model #	Tr Notes
Cooktop	Gasland 12" Electric cooktop, 240V	Black	CH30BF-N1	
Cooking Vent	Broan-NuTone F40000 24 in. 230 Max Blower CFM Convertible Under-Cabinet Range Hood with Light	Black	F402423	
Fridge / Freezer	Small Retro - Magic Chef Retro 3.2 cu. ft. 2-Door Mini Fridge	Black	305971717	
Kitchen Sink	IKEA Havsen Apron front, single bowl, 25x19 "	White	792.537.25	
Faucet	Single handle, high arc, standard faucet	Black or Bronze		
Base Cabinet	IKEA Sektion Base cab f HAVSEN single bowl sink, 24x24x30 "	Havstorp, Light Grey	295.592.43	
Base Cabinet	IKEA Sektion / Maximera Base cabinet w 3 fronts/4 drawers, 15x24x30 "	Havstorp, Light Grey	495.592.61	
Base Cabinet	IKEA Sektion Base cabinet with shelves, 12x24x30"	Havstorp, Light Grey	095.592.58	
Cover Panels	IKEA Sektion cover panels of varying sizes, as needed	Havstorp, Light Grey		
Cabinet Toekick	IKEA Havstorp Toekick, 84x4 1/2 "	Light Grey	505.878.28	
Wall Cabinet	IKEA Sektion Wall cabinet horizontal, 36x15x15 "	Havstorp, Light Grey	695.596.70	
Countertop	IKEA Ekbacken Countertop, laminate, 98x1 1/8"	Brown walnut effect	004.429.89	
Backsplash	Ceramic 3x6 subway tile	White, Glossy		White grout with black or bronze trim
Hardware	(3) IKEA Bagganas knobs, flat	Black	903.384.17	Shared with entryway storage
Hardware	(1) IKEA Bagganas Handles, 5 5/8"	Black	803.384.13	Shared with entryway storage
Shelving	(2) IKEA Kungsfors Shelf, stainless steel, 23 5/8 "		503.349.25	
Shelving	IKEA Kungsfors Dish drainer	MI	403.712.25	
Storage Misc.	IKEA Kungsfors Rail with 5 hooks and 1 container, stainless steel, 15 3/4 "	ME	893.081.57	
Storage Misc.	(2) IKEA Kungsfors Suspension rail, stainless steel, 31 1/2 "		803.348.58	

Main Area

Living and Dining Area Specifications

0	Furnishings	Tr Description	Tr Color / Finish	Tr Additional Notes
	Sofa	IKEA Parup Loveseat (or equal)	Vissle Grey	193.891.66
	Table	IKEA Bjursta Wall-mounted drop-leaf table, 35 3/8x19 5/8 "	Brown-black	802.175.24
	Storage	(2) IKEA Wall shelf, 43 1/4x10 1/4 "	Black-brown	401.036.33
	Storage	IKEA Sektion High cabinet with 2 doors, 15x24x80"; dowel hanger rod included	Havstorp light gray	
	Stools	IKEA Kyrre Stool, set of 2	Birch	593.998.04

BACKCOUNTRY * TINY HOMES *

Loft
Bedroom Loft and Stair Specifications

	Tr Description	Tr Color / Finish	Тт	Model #	Тт	Additional Notes
Bed	Area fits a Queen mattress - mattress not included					
Ladder	Custom whitewood hardwood flip-up step with thumb screw attachments - 42" wide	Stain #2 & Sealant #1				
Stair Railing	(1) 42" grab bar & (1) 18" grab bar	Black				
Stair Storage	(3) open cubbies for storage	Sealant #1				
Stair Fabrication	Custom storage stairs comprised of hardwood boxes and treads.	Treads: Stain #2				
Loft Edge Barrier	Cable railing with Black metal terminal posts and wood handrail,	Handrail: Stain #2 & Sealant #1				

BACKCOUNTRY *TINY HOMES*

Lighting

Light Fixture Specifications and Locations

○ Fixture	Amt	Location	⊙ Description	Tr Color	Model #	Tr Additional Notes
Disc Light	(2)	Bathroom	4" LED disk lights, dimmable	Black	N/A	Soft-white lighting color
Disc Light	(5)	Main Area	4" LED disk lights, dimmable	Black	N/A	Soft-white lighting color
Disc Light	(2)	Balcony	4" LED disk lights, dimmable	Black	N/A	Soft-white lighting color
Disc Light	(2)	Loft	4" LED disk lights, dimmable	Black	N/A	Soft-white lighting color
Ceiling Fan	(1)	Main Area	Hampton Bay Glendale 42 in. LED Indoor Ceiling Fan with Light Kit	Oil-Rubbed Bronze	AM212-ORB	Remote Included
Porch Light	(1)	Above front door, exterior	Project Source Morlake 8.25-Inches H Hardwired Outdoor Wall Light	Black	40683	LED Bulb inlcuded

BACKCOUNTRY *TINY HOMES*

Outlets

Interior and Exterior Outlet Specifications

	○ Outlet	Count	T _T Use / Details	⊙ Description
Bathroom	Outlet	(3)	(1) General use; (1) designated for wall heater; (1) designated for future installation of composting toilet	Standard 15amp Outlet
Bathroom	Appliance Outlet	(1)	For Washer/ Dryer	120V outlet with designated circuit
Bathroom	Appliance Outlet	(1)	for Water Heater	120V outlet with designated circuit
Kitchen	Outlet	(2)	Countertop general use	Standard 15amp Outlet
Kitchen	Appliance Outlet	(3)	Cooktop, hoodvent, and fridge.	120V outlet with designated circuit
Living Area	Wall Jack	(1)	Internet connection	RG6 connection - Wall Jack with F-Type Coaxial Connector
Living Area	Outlet	(5)	General use - (1) designated for gas alarm - (1) designated for thermostat	Standard 15amp Outlet
Loft	Outlet	(3)	General use - (1) with nightlight cover	Standard 15amp Outlet
Outdoor	Exterior Wall Jack	(1)	Located on West wall	RG6 connection with bubble cover - Wall Jack with F-Type Coaxial Connector
Outdoor	Exterior Outlet	(1)	General use. Located in balcony on South wall	Exterior rated outlet with bubble cover



Switches

Light and Power Switch Specifications

	⊙ Switch	Count	Tr Use	○ Description
Living Area	Electrical Panel	(1)		Amp 100-Space 20-Circuit Main Breaker Load Center
Living Area	Thermostat	(1)	Main area heating control	Flair, Puck Smart Thermostat with wall plug for Minisplit
Living Area	Light Switch	(1)	Loft lights	Non-dim Paddle Switch
Living Area	Power Switch	(1)	Ceiling fan on/off	Non-dim Paddle Switch
Kitchen / Entry	Light Switch	(2)	Kitchen and Living Area lights	Dimming Paddle Switch
Kitchen / Entry	Power Switch	(1)	Porch Light	Non-dim Paddle Switch
Bathroom	Light Switch	(1)	Bathroom Lights	Dimming Paddle Switch
Bathroom	Power Switch	(1)	Bathroom vent fan on/off	Non-dim Paddle Switch
Loft	Power Switch	(1)	Whole house vent on/off	Non-dim Paddle Switch
Loft	Light Switch	(2)	(1) Loft lights; (1) Exterior balcony lights	Dimming Paddle Switch

PACKCOUNTRY * TINY HOMES * 2016

HVAC

Heating, Ventalation, and Air Conditioning Specifications

0	Item	⊙ Description	Location	Additional Notes	
	Bathroom Vent	Panasonic WhisperValue DC Pick-A-Flow 50-100 CFM Ceiling or Wall, Very Low Profile Exhaust Fan with Condensation Sensor	Bathroom		
	House Vent	Panasonic WhisperValue DC Pick-A-Flow 50-100 CFM Ceiling or Wall, Very Low Profile Exhaust Fan with Condensation Sensor	Main Area, West wall		
	Panel Heater	Envi 120v Plug-in Electric Panel Wall Heater - 500 Watts	Bathroom	Bathroom heat source for plumbing winterization	
	Minisplit	12,000 BTU 220V interior wall mount unit	Main Area, North Wall	Primary heat source and Air Conditioning	



Exterior

Specification of balcony and exterior items

0	Furnishings	Tr Description	Color	Location	Additional Notes
	Ventilation	(2) louver vents: whole house and bath vent	White	E/ W walls	
	Ventilation	(2) Exhaust vents: cooking vent and water heater vent	-	E / W walls	
	Ventilation	(2) drainage vents	White	Roof	
	Entry Stairs	Custom exterior entry stairs with railings, comprised of PT lumber	Stain #1	Porch Entry	Stairs to be assembled by homeowner
	Decking	2x6x8 Pressure Treated Ground Contact #1	Stain #1	Balcony	
	Terminal Posts	4x4x12 KD Doug Fir S4S	Stain #1	Balcony	
	Railings	Aria Railing: Powder Coated Aluminum	Black	Balcony	
	Heating / Cooling	12, 000BTU Minisplit Exterior Unit	White	North Wall	Line set for minisplit exposed on north covered with line set cover; white. During travel, minisplit exposed on north wall to be covered with temporary cover.

BACKCOUNTRY * TINY HOMES * X

2016 -

Backcountry Tiny Homes Bivouac 2025 15 of 17

Windows

Window Schedule

Window	Tr Count	Size	⊙ Opening Type	Color / Material	Glass Type	Location
Window A - Egress	(1)	56"w x 56"h	XO Glider	White Vinyl	Clear, Tempered	W. Wall, Living Area
Window B	(2)	48"w x 18"h	XO Glider	White Vinyl	Clear, tempered	E / W Walls, Loft
Window C	(1)	23"w x 25"h	Awning	White Vinyl	Clear, tempered	E. Wall, Bathroom



Doors

Door Schedule

Item	Тт	Count	Model / Description	Size	⊙ Opening Type	Color	Location
Front Door		(1)	Smooth Fiberglass, 2-panel plank arch top	36" x 80"	LH Outswing	White	East Wall
Bathroom Door		(1)	Flush hardwood hollow-core panel	24" x 80" - cut to size	Pocket Door	Stain #2	
Balcony Door		(1)	BTH Custom Hardwood Slab Door	24" x 67"	RH Outswing	Stain #2	South Wall
Front Door Handle		(1)	Contemporary lever handle with matching deadbolt			Black or Bronze	
Pocket Door Handle		(1)	Standard pocket door pull handle with locking mechanism			Black or Bronze	Bathroom Door

